

Warewashing green&clean multi-rinse Rack Type, Energy Saving Device,ZERO LIME, medium dryer,electric,150r/h,L>R

ITEM #		
MODEL #		
NAME #		
SIS #		
AIA#		
AIA #		



535049 (EMR15MELEW)

Multi Rinse Rack Type Dishwasher, 150 racks/ hour, medium dryer, electric, Left's Right, Energy Saving Device, constant rinse, self cleaning, ZERO LIME Device, CLEAR BLUE Filtering System, WASH-SAFE CONTROL, touch screen, variable speeds, insulated doors, WR

Short Form Specification

Item No.

Unit to be multi-rinse rack type dishwasher with dryer. Operating direction left to right or right to left. Featured built-in Energy Saving Device (ESD) recovers the heat inside the machine to heat up incoming cold water to the boiler, ZERO LIME device automatically de-scales the whole hydraulic circuit and all washing & rinsing chambers. Multi-rinse area with built-in Wash-Safe Control system and rinse booster pump augrantees constant rinse pressure. CLEAR BLUE filtering system removes majority of soil from the wash water to ensure clean water for long time. Maximum Water Contact (MWC) wash arms are positioned along the full length of the wash tank. Powerful wash pump and specially designed wash spray arms guarantee cleaning. Washing is done with water circulating at 55-65°C. Final rinsing is done with clean water heated up to 85°C that is re-used in several phases in pre-rinse at around 70°C. Multi-rinse with double rinse tanks and multi rinse arms re-uses rinsing water several times to ensure hygiene on washed wares. Constant 0.4 liter/ rack rinse water consumption of cold water in any conveyor speed. Three conveyor speeds are selectable by the operator, one for maximum capacity, one compliant to DIN 10510 and one certified according to NSF/ANSI 3. Included medium dryer provides completely dry dishes using both external and internal air. Intuitive touch screen control panel provides easy communication on different levels. Easy drain of water done through control panel. Standard end of the day self cleaning cycle and sanitation cycle both including internal side of the door. Modularity allows split delivery, customization and upgrade on-site and over time.

APPROVAL:

Main Features

- CLEAR BLUE filtering system removes soil from the wash water providing cleaner water and highly active detergent thus ensuring better washing performance and lower running costs.
- Built-in WASH-SAFE CONTROL system raises water temperature to 85°C to sanitize the rinse water. No external boiler is required. Built-in air break and rinse booster pump ensure constant temperature and pressure throughout the rinsing cycle regardless of the inlet water condition.
- Deep drawn pressed wash tank with fully rounded corners, sloped towards the drain to prevent dirt build up provides fast drainage in only a few minutes. Pressed wash tank with no welded points offer a guaranteed water tight solution.
- Three conveyor speeds can be selected through the control panel by the operator and customized on site
- Maximum Water Contact (MWC) wash arms are positioned along the full length of the wash tank.
- Multi-rinse arms in combination with double rinse tanks re-use final rinsing water in several phases to ensure hygiene and complete detergent removal on the washed wares.
- Drying zone removes most of water from the crockery through a high powered fan that extracts dry air from outside mixing it with the internal air, thus providing dry plates at a temperature cool enough to handle safely.
- Built-in drain valve in the tanks allows automatic dump and fill to refresh the water in the tank without any interruption of the washing process.
- Intuitive touch screen control panel features userfriendly display to easily operate the machine and to monitor machine status. Three different levels of interaction are available each show relevant messages and information to the operator, the general maintenance staff and the authorized service partners.
- Automatic drain, clean and sanitize cycles featured as standard. The internal chambers, including the internal doors are completely cleaned or sanitized avoiding bacteria proliferation for maximum hygiene and reducing manual work/ time for operator.
- Self-draining wash pumps provide maximum hygiene and all wash and rinse zones drain automatically at the push of a button.
- All internal components: wash and rinse arms, tank filters, curtains can be easily removed for cleaning.
- IP25 protection against water jets, solid objects and small animals (larger than 6 mm).
- Large counter balanced inspection doors allow unrestricted all-round access to the wash and rinse area. Door is insulated with injected foam. This adds strength as well as reduces noise and heat loss.
- Adjustable feet for full access underneath the machine for cleaning.
- Splashhood at the entrance avoids water spilling outside the machine.
- Unit equipped with USB port making it simple to







read data such as machine identification, counters and consumption, components, devices and alarm logs. Included Accessories Machine parameters can be uploaded and downloaded • 1 of Medium drying zone with door for PNC 535038 and firmware updated.

Automatic back-up mode is activated when a failure occurs. Guided troubleshooting for fast fixes including 300 • 1 of Kit splash hood for rack type with PNC 865280 precises notifications and 23 easy-to-follow processes.

Construction

- Modularity design allows the machine not only be disassembled for delivery and re-assembled at customer's site, but also to be customized and upgraded on-site and
- All main components made in heavy duty anti-corrosive 304 type stainless steel: external front, side panels and internal chambers, wash and rinse arms, doors and rack transportation system.
- Dishwasher structure is held together with a solid 50 x 50 mm stainless steel frame to provide long-term sturdiness.
- All electric components are put in one IP65 central box isolated from water and steam to ensure high reliability.
- External pre-arrangement for inlet water, drain water, detergent & rinse aid connections for fast and easy installation on both sides of the unit.
- The unit is built on modularity concept for easy to add prewash, wash and up to 2 dryer modules onsite.
- Table-to-table length, 2340mm.

Sustainability

- ZERO LIME Device as a fully automatic cycle ensures total scale removal from the boiler, the hydraulic circuit, the washing chamber and the rinsing chamber allowing ultimate performances and lower energy consumption thanks to highly efficient heating elements.
- Built-in Energy Saving Device (ESD) utilizes the hot steam generated by the machine in the rinse and wash tanks to heat up incoming cold water up to 55°C before entering the boiler, thus saving energy.
- Multi-rinse technology guarantees rinse water consumption of 0.4 liters/rack regardless of the conveyor speed to ensure low energy, water, detergent and rinse aid consumption.
- Maximum capacity per hour of 150 racks easy to switch to DIN 10510 or NSF ANSI 3 compliant speed.
- All chambers without internal pipes and therefore no hidden dirt traps.
- Auto-start/stop equipped in different zones ensures that the zone runs only when a rack is passing through it. This • Kit water meter reduces water, energy, chemical consumption and noise. • Kit electronic connection for

wash module

dishwasher

module

table

• Kit water softener for Rack Type

motorized table and remote pre-wash

• Kit of splash panel to change on the

splash hood for 90° and 180° curve

connected directly to the Rack Type Dishwasher with hot air blower

green&clean Rack Type Dishwashers

• Kit water softener and reverse osmosis PNC 865494

 Lateral panel (to be used instead of splash hood on Rack Type with ESD) • HACCP cable connection for Rack

Pair of legs for long conveyors

for Rack Type Dishwasher • Ethernet board (NIU-LAN) for

Type dishwasher

- Dishwasher
- **FSD**

COD		
 1 of Kit delime for rack type 	PNC 865282	
Optional Accessories		
 Medium hot air blower zone without door for green&clean Multi Rinse Rack Type Dishwasher 	PNC 534056	
 Corner drying zone for green&clean Multi Rinse Rack Type Dishwasher 	PNC 534057	
Medium pre-wash zone for green&clean Multi Rinse Rack Type Dishwasher with Energy Saving Device, ZERO LIME Device, WRAS/ Watermark approval	PNC 535036	
 Large pre-wash zone for green&clean Multi Rinse Rack Type Dishwasher with Energy Saving Device, ZERO LIME Device, WRAS/Watermark approval 	PNC 535037	
 Medium drying zone with door for green&clean Multi Rinse Rack Type Dishwasher 	PNC 535038	
Large drying zone with door for green&clean Multi Rinse Rack Type Dishwasher	PNC 535039	
• Plain undershelf with hole for drain for Hot Air Blower, 560 mm	PNC 863228	
• Grid undershelf for Hot Air Blower, 555 mm	PNC 863229	
 Kit to adapt motorized table with green&clean Rack Type - Europe, UK, M.E., Africa, Asia, Latin America, Oceania 	PNC 865232	
 Inclined extension table for roller conveyor 	PNC 865253	
 Inclined extension table for splash hood 	PNC 865254	
Kit splash hood for rack type with ESDKit to convert pre-wash module to	PNC 865280 PNC 865281	

PNC 865284

PNC 865286

PNC 865290

PNC 865291

PNC 865477

PNC 865489

PNC 865490

PNC 922696

 \Box

 \Box



Warewashing green&clean multi-rinse Rack Type,Energy Saving Device,ZERO LIME,medium dryer, electric,150r/h,L>R

Electric

Supply voltage:

535049 (EMRI5MELEW) 380-415 V/3N ph/50 Hz

Default Installed Power: 32.2 kW **Electrical power min:** 25.8 kW

When the machine runs at DIN 10510 compliant speed.

Energy consumption: 29.1 kWh

At average working conditions.

Wash tank heating

elements: 14 kW

Triple tank heating

elements: 7 kW
Boiler heating elements: 3.5 kW
Wash pump size: 1.5 kW

Rinse pump size (final, duo,

triple): 0.55 / 0.32 / 0.32 kW

Water:

Inlet water line size: G 3/4"
Inlet cold water line size: G 3/4"
Drain line size: 50mm
Inlet water supply pressure: 1.5-6 bar

Inlet water supply temperature (wash and

rinse): 5 - 65°C

The higher the temperature, the faster the warm-up.

Recommended temperature: 50°C.

Inlet water supply

temperature (rinse and pre-

wash): 5 - 30 °C

Inlet water supply hardness: 0-14 °fH / 0-8°dH When below 7°dH special detergent and rinse aid are

needed.

Flow rate of wash pump: 500 l/h
Peak rate of drain flow: 1.8 l/s
Wash tank size: 70 l
Duo rinse tank size: 20 l
Triple rinse tank size: 20 l

Rinse water consumption:

Key Information:

Productivity per hour (max.

speed):

150 racks/2700dishes

Productivity per hour (DIN compliant speed):

Productivity per hour (NSF

114 racks/2052 dishes

compliant speed):

96 racks/1728 dishes

Wash Temperature: 55 - 65 °C

Duo rinse temperature: 75-80 °C

Final rinse temperature: 85 °C

Triple rinse temperature: 70 - 75 °C

External dimensions, Width: 2640 mm

External dimensions, Depth: 895 mm

For transportation purpose only, the depth can be reduced to 795mm by removing the control box and the

door handles.

External dimensions, Height: 2020 mm
Height with door open: 2095 mm
Charging hole size (width): 530 mm
Charging hole size (height): 490 mm
Net weight: 470 kg
Shipping weight: 524 kg

Shipping height: 2260 mm
Shipping width: 1040 mm
Shipping depth: 3100 mm
Shipping volume: 7.29 m³
Reference norm used to measure the noise: IEC60335-2-58 annex AA.

Table to table distance: 2640 mm

Air Emission:

Air flow (top, exit): $145 / 15 \text{ m}^3/\text{h}$ Air temperature: 45 - 45 °CAir humidity (top, exit): 100 / 100 °s r.h.

The data is measured at exhaust points at 25°C and 60% r.h. ambient conditions, 18°C inlet water temperature and

refer only to the machine.

Latent heat: 12300 W Sensible heat: 5000 W

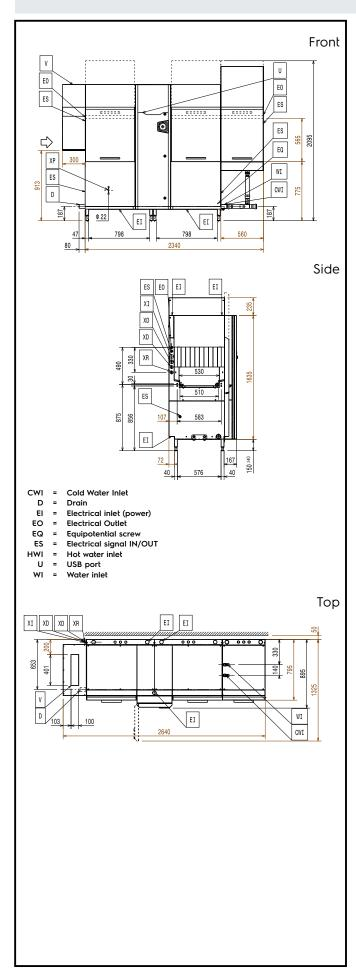
This model requires a ventilation hood. Please refer to the attached "Recommended Exhaust Hood Design".

Sustainability

Rinse water consumption at

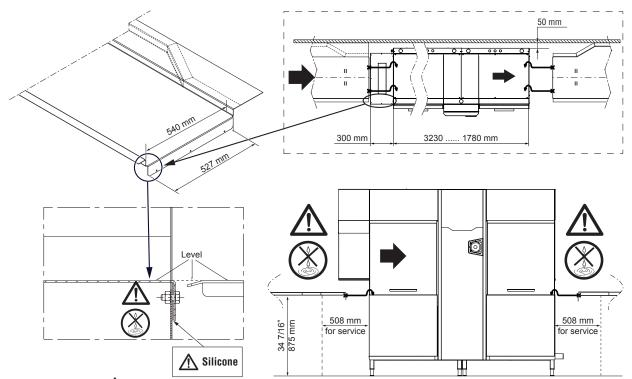
max. speed: 60 l/h
Noise level: <62 dBA



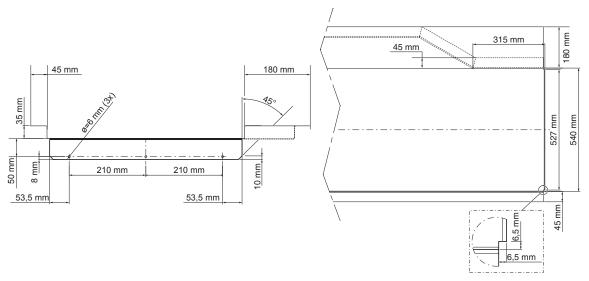




RECOMMENDED TABLE CONNECTION



Apply silicone between the machine and the table and make sure that there are not any water leakages.



All tables must be connected to the dishwashing units according to local regulations and industry standards which may differ from the recommendations herein suggested. Electrolux Professional is not liable for any failure in complying with local design standards.

DOC. NO. 59566N600 EDITION 02.2017



